COOK NUCLEAR PLANT

2024 Emergency Information Calendar for Berrien County





READ THROUGH THIS CALENDAR NOW AND THEN DISPLAY IT FOR EASY ACCESS

Dear Berrien County Resident:

This calendar explains what to do if there is a serious emergency in Berrien County. That's why the information it contains is vitally important.

Read this emergency information now. Then display it where you can access it quickly. This calendar is published especially for people who live, work, or go to school within 10 miles of the Cook Nuclear Plant in Bridgman. It is also for use by boaters, campers, and all visitors to the area.

The best way to be safe in an emergency is to know what to do and how to help others. In this calendar, you will learn what to do if there is a nuclear accident, chemical spill, or an emergency weather condition such as a tornado or another dangerous condition.

Please share this information. Make sure your family knows what to do if an emergency occurs. Talk over the information with people at your work. Discuss it with your neighbors and friends. Find out if anyone in your neighborhood or workplace will need extra help in an emergency. Inform your neighbors or co-workers if you will need extra help. If you know people who are blind or have difficulty reading, please read this information to them. Make sure they understand it. We want everyone in our communities to be prepared to handle emergencies calmly and safely.

Sincerely,

Indiana Michigan Power

Berrien County Emergency Management & Homeland Security Division
Michigan State Police Emergency Management and Homeland Security Division

CALL OR EMAIL IF YOU:

- Have guestions, requests or comments about the calendar.
- Need more information about emergency preparedness.
- Need more copies of the calendar.
- Would like to schedule a guest speaker to discuss the Berrien County Emergency Plan with your organization, company, or service club.

Cook Energy Information Center

800-548-2555 | cookinfo@aep.com One Cook Place | Bridgman, MI 49106 www.cookinfo.com www.aep.com

Berrien County Sheriff's Office, Emergency Management & Homeland Security

269-983-7141, Ext. 4915 919 Port Street | St. Joseph, MI 49085 www.bcsheriff.org

TABLE OF CONTENTS

What to do if you receive an emergency alert 2
Area radio and TV stations
Making Critical Operations Decisions 24/7: Meet Shift Managers 3
Integrated Public Alert & Warning System (IPAWS) & B-WARN!16
What to do if you are told to seek shelter16
What to do if you are told to evacuate16
Cook Nuclear Plant Emergency Planning Zone17
What to bring with you17
Functional Needs Information and card17-18
Important nuclear emergency terms and radiation facts 18-19
Notice to farmers, food processors and distributors 19-20
State of Michigan potassium iodide distribution
2024 potassium iodide (KI) voucher
2024 photo contest winner
Preparing for an emergency event



IMPORTANT: PLEASE READ NOW

WHAT TO DO IF YOU RECEIVE AN EMERGENCY ALERT

In Berrien County, emergency alerts are sent through several different systems. IPAWS wireless emergency alerts, B-WARN! alerts, NOAA weather radios, and broadcasts over TV and radio are used to let you know a serious emergency is happening. Such emergencies include a nuclear accident, chemical spill, severe weather, or another dangerous condition that requires you to take action for safety. Learn more about IPAWS online by visiting the *Emergency Management & Homeland Security Division webpage* at www.bcsheriff.org, and look for the public warning system section.

If you receive an alert, tune to any TV station or radio station listed in this section, or check your cell phone or another wireless communication device for emergency messages.

IPAWS is FEMA's national alert warning system that delivers messages via WEA, EAS, and NOAA weather radio. You will need to sign up for the other alert system the county uses called B-WARN!

- Cell phones and other wireless devices receive IPAWS Wireless Emergency
 Alerts (WEA). These are text-like alerts that loudly alert your phone if the setting to
 receive local emergency alerts is turned on. If your wireless carrier participates in the
 WEA system, you will receive emergency alerts automatically. WEA messages are not
 charged to your wireless data plan. You may need to turn on this feature to receive
 the alerts. Contact your phone provider or store for assistance on how to turn these
 settings on.
- Emergency Alert System (EAS) messages are sent through TV and radio stations. All of the TV and radio stations listed here are part of the EAS. Some of the stations may experience a delay in getting emergency information out due to computerized programming or limited broadcast scheduling. Check all of the listed stations until you find one that is broadcasting emergency information.
- NOAA Weather Radios will also alert and broadcast emergency information when the National Weather Service Forecast Office in Northern Indiana activates them at the request of county officials.
- B-WARN! is a system you sign up for. It allows you to enter landline phone numbers, cell numbers, text message numbers, pagers, email addresses, and fax numbers to be alerted in an emergency. This system also allows you to enter addresses for places you want to be alerted even if you are not there, such as a child's school or your home while you are away. Learn step-by-step how to sign up for "B-WARN!" on page 16 of this calendar, and then sign up at www.bcsheriff.org. You may also fill out and mail the Functional Needs card on page 17.

If you believe, for whatever reason, the above methods will not be able to alert you, please see the Functional Needs card on page 17.

VACATIONERS AND VISITORS:

If you receive an emergency alert while vacationing or visiting the area, follow the instructions included in the alert. If you are outdoors, seek shelter indoors. Tune in to one of the TV or radio stations listed on this page for more detailed information. Follow all directions given by park officials, sheriff, and police officers.

BOATERS AND CAMPERS:

If you receive an emergency alert while boating, do not wait for further warning.

Tune in to the marine channel 16 (156.8 MHz) or an area AM/FM radio station listed below for emergency information. Mariners are encouraged to keep their radios tuned to channel 16 when on Lake Michigan to receive emergency information. Marine patrol boats will also warn boaters on Lake Michigan if there is a serious emergency. You will be told the location of safe waterways and docking areas.

If you receive an emergency alert while camping, hiking, swimming, or visiting area parks, follow all emergency instructions from park officials. At Warren Dunes and Grand Mere State Parks, officials will use the public address system or mobile alert units to let you know what to do. At other local parks, immediately tune in to an area radio station listed below and follow instructions.

Emergency Alert System (EAS) area radio & TV stations

Tune in to one of these radio or TV stations for emergency information. All call letters are accurate at the time of printing. All stations are on the air 24 hours. Check your cable or satellite provider for your channel lineup.

Radio										
AM		F	М							
WHFB - 1060	WAUS - 90.7	WEFM - 95.9	WCXT - 98.3	WCSY - 103.7						
WNIL - 1290	WSJM - 94.9	WCOE - 96.7	WQLQ - 95.7	WQYQ - 106.1						
	WTRC - 95.3	WYTZ - 97.5	WAOR - 102.7	WIRX - 107.1						
TV										

IV										
WNDU - NBC 16	WNDU - 16.2	WSBT - CBS 22.1	WBND - ABC 57							
WNDU - NBC 16.1	WSBT - CBS 22	WSBT - FOX 22.2	WBND - ABC 57.1							

FOLLOW ALL BROADCAST INSTRUCTIONS PROMPTLY.

The radio or TV announcer will tell you what actions you should take - if any.

MEET OUR SHIFT MANAGERS

MAKING CRITICAL OPERATIONS DECISIONS 24/7

Each day of the year for 24 hours, Kurt Beran, the site senior license holder, and five shift managers oversee the operation of one of the United States' most powerful nuclear power plants. They take turns covering 12-hour shifts to make sure your room brightens when you flip a switch, the music plays, your reports arrive in seconds on a computer thousands of miles away and a ventilator reliably keeps a patient alive.

Yet, as critical as their daily decisions are to our lives, most I&M customers in Cook's service area don't know who they are, what they do, or why they do it. So, we asked them to give some insights.

"Our primary responsibility is not to make electricity but to protect the health & safety of the public."

- Kurt Beran, site senior license holder, Cook Nuclear Plant

Jim Havlik

What made you decide to get your senior reactor operator license?

Electrical generation occurs 24/7 here at Cook. However, there is so much more that takes place daily to be able to produce that energy. I wanted to learn more about what it takes to keep the nuclear plant operational and becoming a senior reactor operator gave me that opportunity.



What is the process for getting your senior reactor operator license, and how often do you renew it?

Many folks don't know that we are issued a license by the United States Nuclear Regulatory Commission (NRC) to perform our duties here at Cook. Studying for and getting the license is our sole job for two years. It includes rigorous classroom training, simulator training, thorough examination, and on-the-job, in-the-plant training. You learn how everything works in the plant, how to safely shut down the reactor and bring it back up during our planned refueling outages, and how to respond to any abnormal conditions.

The examination covers three areas: performing on a reactor simulator, response to simulated failures and emergencies, and a written test. Once licensed, our learning and training never stops. We train every five weeks with annual exams. Every two years, we have an exam that renews our licenses. These licenses are only good at the Cook Nuclear Plant. If operators leave to work at another nuclear plant, they must go through that plant's two-year training and examination.

Aaron Johnson

When did you join Cook Nuclear Plant, and why did you want to work here?

I am currently in my 30th year here with AEP, all of it in operations. I started as an auxiliary equipment operator and then licensed as both a reactor operator and senior reactor operator.

Being ultimately

responsible for operating a nuclear reactor has always been a goal of mine. I wanted to be a larger part of the decision-making process for the safe operation of our nuclear reactors.

Aaron Johnson

D Shift Manager

What do you find most rewarding about your job?

Knowing at the end of the day we made safe and reliable power for our friends and neighbors.

What is something that people in our area might not know about the critical decisions you and the plant's other shift managers make every day?

Our training never stops. We are continuously reinforcing our knowledge and skills using one of the two control room simulators that are exact replicas of the real control rooms. Licensed operators are trained to respond to all designbasis and beyond-design-basis events to protect the health and safety of the public. You can feel confident in our decisions and emergency responses.

Fric Lankheet

Why is Cook Nuclear Plant a great place for operators to work?

You are surrounded by a great group of people both in operations and throughout the plant. It's a diverse group of co-workers, each with different responsibilities, education, and experience. They are determined to run the plant safely and reliably. And they do.



C Shift Manager

What do you want people in Berrien County to know about Cook operators?

I want people in Berrien County to realize that operators are always at the plant – 24 hours a day, seven days a week, every day of the year. They are always making sure the plant runs safely. Every one of us is highly motivated to do a good job. We are always training, always improving and always doing our jobs correctly. We do this because we care about them.

MAKING CRITICAL OPERATIONS DECISIONS 24/7 (CONTINUED)

Kurt Beran

What are your responsibilities as a site senior license holder?

As Cook Plant's site senior license holder, I am directly responsible for the performance and conduct of all five shifts. I ensure that everyone maintains high standards and focuses on the safe operation of the plant. These shifts must value safe operation over the production of electricity.



When I did the operations rotation, I saw how the operators contributed to running the plant. I admired their knowledge of all aspects of the plant's operations from the day-to-day responsibilities to preparing the plant for a planned refueling outage or any upgrades. I was envious of the decisions senior reactor operators make and the respect they have from site leadership and throughout the plant. I knew that's the department I wanted to join.

After completing the rotational engineering program, I became an auxiliary equipment operator, then a senior reactor operator, a shift technical advisor, and then worked seven years as a shift manager before being promoted to site senior license holder. I am so appreciative of how this plant trusts our department's knowledge and decisions.

What job experience did you have before becoming the site senior license holder?

Right after graduating from college, I joined the Cook Plant in 2001 as part of their rotational engineering program. This is a two-year program that lets you explore the different engineering jobs in the plant to find your best fit. Included in the rotation are working with the line crew, visiting other plants, and spending time in the maintenance and operations departments.



employees, contracted workers, and visitors entering the plant.

"I want to be a larger part of the decision-making process for the safe operation of our nuclear reactors."

- Aaron Johnson, shift manager, Cook Nuclear Plant

What makes you most proud about working with your operations teams and everyone else at Cook?

I am most proud of how the operations teams throughout the plant work together. This includes about 20 senior reactor operators and auxiliary equipment operators per shift. They rally with all of our Cook employees to keep things working, fix things when needed, and prevent those issues from recurring. As a plant, we know every person and every piece of equipment has to work together to make this plant operate safely and reliably. I go home happy knowing we do this every day for our community.

What's something people outside of Cook don't know about Cook operators that they should know?

Our primary responsibility is not to make electricity but to protect the health and safety of the public 24/7. This area is where our families, neighbors, and co-workers live. We never lose sight of that.



One of these shift managers is always in the plant overseeing operations and rallying employees to safely and reliably generate carbon-free electricity for your community.

Pictured, left to right: Front: Jim Havlik and Kurt Beran

Middle: Eric Lankheet and Matt Stover Back: Aaron Johnson and Perry Graham



JANUARY

SUNDAY	MONDAY	TUESDAY	WEDNESDAY	THURSDAY	FRIDAY	SATURDAY
DECEMBER 2023 1 2 3 4 5 6 7 8 9 10 11 12 13 14 15 16 17 18 19 20 21 22 23 24 25 26 27 28 29 30 31	1 NEW YEAR'S DAY KWANZAA ENDS	2	3	4	5	6
7	8	9	10 Family Night: Free Artmaking Benton Harbor Public Library	11	12 20th Annual Hunter Ice Festival Jan. 12-14, Downtown Niles	13 Family Day: Free Artmaking Krasl Art Center, St. Joseph
14	15 MARTIN LUTHER KING JR. DAY	16	17	18	19	20
21	22 Winter Classes Begin Krasl Art Center, St. Joseph	23	24	25	26 Chili Tour Downtown St. Joseph	27 St. Joe Winter Beer Fest Downtown St. Joseph
28	29	30	31	SAFETY TIP: Make sure to turn on the mobile devices to receive For more information, re	e local emergency alerts.	FEBRUARY 1 2 3 4 5 6 7 8 9 10 11 12 13 14 15 16 17 18 19 20 21 22 23 24 25 26 27 28 29

See page 22.




FEBRUARY

SUNDAY	MONDAY	TUESDAY	WEDNESDAY	THURSDAY	FRIDAY	SATURDAY
JANUARY 1 2 3 4 5 6 7 8 9 10 11 12 13 14 15 16 17 18 19 20 21 22 23 24 25 26 27 28 29 30 31	SAFETY TIP: Contact your cell phone participate in WEA and i receiving alerts. See page	f your phone is capable of		1	2 GROUNDHOG DAY Ice Fest Feb. 2-4, Downtown St. Joseph	3
4	5	6	7	8	9	TO CHINESE NEW YEAR Family Day: Free Artmaking Krasl Art Center, St. Joseph Gallery Exhibition: "Facing the Giant - Three Decades of Dissent" Krasl Art Center, St. Joseph The Lab Exhibition: "A World Apart by Joe Matty" Krasl Art Center, St. Joseph
11	12	13 MARDI GRAS	ASH WEDNESDAY LENT BEGINS VALENTINE'S DAY Family Night: Free Artmaking Benton Harbor Public Library	15	16	17
18	19 PRESIDENTS' DAY	20	21	22	23	24 SMSO: "The Four Seasons" Heritage Museum and Cultural Center, St. Joseph
25	26	27	28	29 LEAP YEAR DAY	Seeking winter photos of beautiful Berrien County. Details on page 22.	MARCH 1 2 3 4 5 6 7 8 9 10 11 12 13 14 15 16 17 18 19 20 21 22 23 24 25 26 27 28 29 30 31



MARCH

SUNDAY	MONDAY	TUESDAY	WEDNESDAY	THURSDAY	FRIDAY	SATURDAY
FEBRUARY 1 2 3 4 5 6 7 8 9 10 11 12 13 14 15 16 17 18 19 20 21 22 23 24 25 26 27 28 29	APRIL 1 2 3 4 5 6 7 8 9 10 11 12 13 14 15 16 17 18 19 20 21 22 23 24 25 26 27 28 29 30	the event of	Y TIP: someone you know need extrof an emergency? Fill out and r Needs card on page 17 today.	nail the	1	2
3	4	5	6	7	8 MAHA SHIVARATRI March Mannequins Downtown St. Joseph	9 Spring Artisan Fair Union+Social, St. Joseph Family Night: Free Artmaking Benton Harbor Public Library
10 DAYLIGHT SAVING TIME BEGINS RAMADAN BEGINS	11	12	13 Family Day: Free Artmaking Krasl Art Center, St. Joseph	14	15	16
17 ST. PATRICK'S DAY	18 Restaurant Week Mar. 18-24, Buchanan	19 FIRST DAY OF SPRING VERNAL EQUINOX	20	Don't forget to take photos as the season changes. See rules on page 22.	22	23 BHAA Spring Art Hop Benton Harbor Arts District
24 PALM SUNDAY	25 нош	26	27	28 LENT ENDS	29 GOOD FRIDAY	30 The Lab Exhibition Krasl Art Center, St. Joseph
31 EASTER						



APRIL

SUNDAY	MONDAY	TUESDAY	WEDNESDAY	THURSDAY	FRIDAY	SATURDAY
MARCH 1 2 3 4 5 6 7 8 9 10 11 12 13 14 15 16 17 18 19 20 21 22 23 24 25 26 27 28 29 30 31	1	2	3	4	5	6
7	8 RAMADAN ENDS	9	10 Family Night: Free Artmaking Benton Harbor Public Library	11 Chili Walk Cook-off Buchanan	12	13 Family Day: Free Artmaking Krasl Art Center, St. Joseph
14	15 TAX DAY	16	17	18	19	20
21	22 EARTH DAY PASSOVER BEGINS	23	24 ADMINISTRATIVE PROFESSIONALS DAY	25 TAKE OUR DAUGHTERS & SONS TO WORK DAY	26 ARBOR DAY	27
28	29	30 PASSOVER ENDS	Seeking spring photogr Berrien County. Deta	Tune to station emerger	o one of the radio or TV ins listed on page 2 for gency information.	MAY 1 2 3 4 5 6 7 8 9 10 11 12 13 14 15 16 17 18 19 20 21 22 23 24 25 26 27 28 29 30 31



MAY

SUNDAY	MONDAY	TUESDAY	WEDNESDAY	THURSDAY	FRIDAY	SATURDAY
APRIL 1 2 3 4 5 6 7 8 9 10 11 12 13 14 15 16 17 18 19 20 21 22 23 24 25 26 27 28 29 30	SAFETY TIP: Get an Emergency Informor camper. Email us at co	nation card for your boat okinfo@aep.com.	1	2	3	4 Blossomtime Youth Parade Downtown St. Joseph
5 CINCO DE MAYO Antiques on the Bluff St. Joseph	6	7	8 Family Night: Free Artmaking Benton Harbor Public Library	9	10	Blossomtime Grand Floral Parade St. Joseph/Benton Harbor Family Day: Free Artmaking Krasl Art Center, St. Joseph SMSO: "Rhapsody in Blue" LMC Mendel Mainstage Benton Harbor
12 MOTHER'S DAY Open Air Market Sundays through Oct. 13 Downtown Bridgman	13 Star	14 t sending in your best photos. ee contest details on page 22.	15	16	17 Love Local Weekend, May 17-19 Throughout SWMI	18 ARMED FORCES DAY
19	20 Buchanan Area Chamber of Commerce Annual Golf Outing Orchard Hills Country Club	21	22	23	24 Memorial Day Parade Downtown St. Joseph	25 Farmers Market Saturdays through Oct. 19 St. Joseph
26 Weko Beach Summer Concert Bridgman	27 MEMORIAL DAY	28	29	30	31	JUNE 1 2 3 4 5 6 7 8 9 10 11 12 13 14 15 16 17 18 19 20 21 22 23 24 25 26 27 28 29 30



JUNE

SUNDAY	MONDAY	TUESDAY	WEDNESDAY	THURSDAY	FRIDAY	SATURDAY
MAY 1 2 3 4 5 6 7 8 9 10 11 12 13 14 15 16 17 18 19 20 21 22 23 24 25 26 27 28 29 30 31	JULY 1 2 3 4 5 6 7 8 9 10 11 12 13 14 15 16 17 18 19 20 21 22 23 24 25 26 27 28 29 30 31	Se	eking summer photos taken in beautiful Berrien County. Details on page 22.	SAFETY TIP: If you raise livestock, you protect dairy cows. Read		Farmers Market Saturdays through Oct. 19 St. Joseph Lake Bluff Artisan Fair St. Joseph PRIDE Project, Summer Art Market & new art in The East Garden Krasl Art Center, St. Joseph
2 Antiques on the Bluff St. Joseph Open Air Market Sundays through Oct. 13 Downtown Bridgman	3	4	5	6 D-DAY	7 Three Oaks Market Fridays through Sept. 27 Downtown Three Oaks	Makers Trail Festival Weko Beach, Bridgman Family Day: Free Artmaking Krasl Art Center, St. Joseph
P Flag Day Parade Three Oaks Weko Beach Summer Concert Bridgman	10 Summer Classes Begin Krasl Art Center, St. Joseph	11	12 Family Night: Free Artmaking Benton Harbor Public Library	13	14 FLAG DAY Love Local Weekend, Jun. 14-16 Thoughout SWMI	15 Juneteenth Celebration Mitchell Park, Benton Harbor
16 FATHER'S DAY	17	18	19 JUNETEENTH	20 FIRST DAY OF SUMMER SUMMER SOLSTICE	21 BHAA Art Hop Benton Harbor Arts District	22 OutCenter Pride Celebration Mitchell Park, Benton Harbor
23 Weko Beach Summer Concert Bridgman	24	25	26	27	28	29
30						



JULY

SUNDAY	MONDAY	TUESDAY	WEDNESDAY	THURSDAY	FRIDAY	SATURDAY
JUNE 1 2 3 4 5 6 7 8 9 10 11 12 13 14 15 16 17 18 19 20 21 22 23 24 25 26 27 28 29 30	1	2	3 SMSO Salute to America Symphony on the Water's Edge Shadowland Pavilion, St. Joseph Independence Day Fireworks Lake Bluff Park, St. Joseph Third of July Fireworks American Legion, Baroda	4 INDEPENDENCE DAY Pickle Festival Berrien Springs	5 Three Oaks Market Fridays through Sept. 27 Downtown Three Oaks	6 Farmers Market Saturdays through Oct. 19 St. Joseph
Antiques on the Bluff St. Joseph Open Air Market Sundays through Oct. 13 Downtown Bridgman Weko Beach Summer Concert Bridgman	8	9	10	11	12 Krasl Block Party Krasl Art Center, St. Joseph	13 62nd Annual Krasl Art Fair on the Bluff Jul. 13-14, St. Joseph SMSO Summer Concert Symphony on the Water's Edge Shadowland Pavilion, St. Joseph
14	15	16	How Bag Concert Series Wednesdays through Aug. 28 John E.N. Howard Bandshell St. Joseph Night Market Wednesdays through Aug. 28 Court Place Plaza, St. Joseph	18	Friday Night Concert Series Fridays through Aug. 30 John E.N. Howard Bandshell St. Joseph Mike Yore Memorial Car Show Lake Bluff Park, St. Joseph Love Local Weekend, Jul. 19-21 Throughout SWMI	20 Lake Bluff Artisan Fair St. Joseph Summer Art Market Krasl Art Center, St. Joseph
21 Weko Beach Summer Concert Bridgman	22	23	24	25	26	27 SMSO Summer Concert Symphony on the Water's Edge Shadowland Pavilion, St. Joseph
28 Submit	29 your best shot by Sept. 4. contest rules on page 22.	30	31		nay be safer to stay inside e page 16 for instructions.	AUGUST 1 2 3 4 5 6 7 8 9 10 11 12 13 14 15 16 17 18 19 20 21 22 23 24 25 26 27 28 29 30 31



AUGUST

SUNDAY	MONDAY	TUESDAY	WEDNESDAY	THURSDAY	FRIDAY	SATURDAY
JULY 1 2 3 4 5 6 7 8 9 10 11 12 13 14 15 16 17 18 19 20 21 22 23 24 25 26 27 28 29 30 31	SEPTEMBER 1 2 3 4 5 6 7 8 9 10 11 12 13 14 15 16 17 18 19 20 21 22 23 24 25 26 27 28 29 30	SAFETY TIP Be prepared. Make See pages 17 and 2	e an emergency kit.	1	2 Friday Night Concert Series Fridays through Aug. 30 John E.N. Howard Bandshell St. Joseph Chalk the Block, Aug. 2-4 Downtown St. Joseph Glad Peach Festival, Aug. 2-4, Coloma Three Oaks Market Fridays through Sept. 27 Downtown Three Oaks	Farmers Market Saturdays through Oct. 19 St. Joseph Fort St. Joseph Archaeology Open House, Aug. 3-4 Fort St. Joseph Archaeological Site Niles
Antiques on the Bluff, St. Joseph Weko Beach Summer Concert Bridgman Open Air Market Sundays through Oct. 13 Downtown Bridgman	5	6	Pown Bag Concert Series Wednesdays through Aug. 28 John E.N. Howard Bandshell St. Joseph Night Market Wednesdays through Aug. 28 Court Place Plaza, St. Joseph	8	9	10 Family Day: Free Artmaking Krasl Art Center, St. Joseph SMSO Summer Concert Symphony on the Water's Edge Shadowland Pavilion, St. Joseph
11	12 Berrien County Youth Fair Aug. 12–17, Berrien Springs	13	14 Family Night: Free Artmaking Benton Harbor Public Library	15	16 Love Local Weekend, Aug. 16-18 Throughout SWMI	17 Lake Bluff Artisan Fair St. Joseph Summer Art Market Krasl Art Center, St. Joseph
18 Weko Beach Summer Concert Bridgman	19	20	21	22	23	24
25	26	27	28	29	30 Submit yo	31 Lake Bluff Artisan Fair St. Joseph Summer Art Market Krasl Art Center, St. Joseph Exhibits in The Lab and Galleries Krasl Art Center, St. Joseph
					Submit yo See co	ur best shot by Sept. 4. ntest rules on page 22.



SEPTEMBER

SUNDAY	MONDAY	TUESDAY	WEDNESDAY	THURSDAY	FRIDAY	SATURDAY
Antiques on the Bluff St. Joseph Weko Beach Summer Concert Bridgman Open Air Market Sundays through Oct. 13 Downtown Bridgman	2 LABOR DAY	3	Submit your BEST SHOT TODAY! See rules on page 22.	5	6 Three Oaks Market Fridays through Sept. 27 Downtown Three Oaks	Farmers Market Saturdays through Oct. 19 St. Joseph
8	9	10	11 PATRIOT DAY Family Night: Free Artmaking Benton Harbor Public Library	12	13	14 Family Day: Free Artmaking Krasl Art Center, St. Joseph
15	16 Fall Classes Begin Krasl Art Center, St. Joseph	17	18	19	20 Love Local Weekend Sept. 20-22 Downtown St. Joseph ArtOberfest Benton Harbor Arts District	21 Fall Fest Downtown St. Joseph
22 FIRST DAY OF FALL AUTUMNAL EQUINOX	23	24	25	26 Four Flags Area Apple Festival Sept. 26-29, Niles	27	28
29	30	school or day care until yo	elter or stay indoors, DO NOT p ou are told it is safe to do so by her location for safety or as a p em up when it is safe.	authorities. Your child's	AUGUST 1 2 3 4 5 6 7 8 9 10 11 12 13 14 15 16 17 18 19 20 21 22 23 24 25 26 27 28 29 30 31	OCTOBER 1 2 3 4 5 6 7 8 9 10 11 12 13 14 15 16 17 18 19 20 21 22 23 24 25 26 27 28 29 30 31



OCTOBER

SUNDAY	MONDAY	TUESDAY	WEDNESDAY	THURSDAY	FRIDAY	SATURDAY
SAFETY TIP: Call or email us if you information about en See page 2 for contact	nergency preparation.	1	2 ROSH HASHANAH BEGINS	3	4 ROSH HASHANAH ENDS	5 Farmers Market Saturdays through Oct. 19 St. Joseph
6 Antiques on the Bluff St. Joseph Open Air Market Sundays through Oct. 13 Downtown Bridgman	7	8	9 Family Night: Free Artmaking Benton Harbor Public Library	10	11 YOM KIPPUR BEGINS Oaktoberfest, Oct. 11-13 American Legion Post Three Oaks	12 YOM KIPPUR ENDS Family Day: Free Artmaking Krasl Art Center, St. Joseph
13	14 COLUMBUS DAY INDIGENOUS PEOPLES' DAY	15	16 BOSS'S DAY	17	18 Pumpkins on Parade Oct. 18-31, throughout SWMI	19 SWEETEST DAY
20	21	22	Don't forget to take photos this fall. See rules on page 22.	24	25	26
27	28	29	30	31 HALLOWEEN DIWALI BHDDA Annual Halloween Celebration, BH Arts District 4-6 p.m. BH Arts District & Downtown SJ Halloween Trick-or-Treat 4:30-6 p.m.	SEPTEMBER 1 2 3 4 5 6 7 8 9 10 11 12 13 14 15 16 17 18 19 20 21 22 23 24 25 26 27 28 29 30	NOVEMBER 1 2 3 4 5 6 7 8 9 10 11 12 13 14 15 16 17 18 19 20 21 22 23 24 25 26 27 28 29 30



NOVEMBER

SUNDAY	MONDAY	TUESDAY	WEDNESDAY	THURSDAY	FRIDAY	SATURDAY
OCTOBER 1 2 3 4 5 6 7 8 9 10 11 12 13 14 15 16 17 18 19 20 21 22 23 24 25 26 27 28 29 30 31	DECEMBER 1 2 3 4 5 6 7 8 9 10 11 12 13 14 15 16 17 18 19 20 21 22 23 24 25 26 27 28 29 30 31	Minimiz serious	TY TIP: e telephone or internet use du emergency. It is important to k emergency use.		1 ALL SAINTS' DAY	2
3 DAYLIGHT SAVING TIME ENDS	4	5 ELECTION DAY	6	7	8	Family Day: Free Artmaking Krasl Art Center, St. Joseph
10	11 VETERANS DAY	12	13 Family Night: Free Artmaking Benton Harbor Public Library	14	15	16
17	18	19	20	21	22 Luminary festival Downtown St. Joseph Window Wonderland Downtown St. Joseph LIGHTS Fernwood Botanical Garden through Dec. 31, Niles	23 Holiday Open House Niles History Center
24	25	Don't forget to take photos during the holiday season. See rules on page 22.	27	28 THANKSGIVING	29	30 Small Business Saturday Throughout SWMI



DECEMBER

SUNDAY	MONDAY	TUESDAY	WEDNESDAY	THURSDAY	FRIDAY	SATURDAY
1 ADVENT BEGINS	2	3	4	5	Merry & Bright Weekend, Dec. 6-8 Throughout SWMI Annual Holiday Lights Celebration Mitchell Park, Benton Harbor 4:30-6 p.m.	7 PEARL HARBOR REMEMBRANCE DAY Reindog Parade Downtown St. Joseph Santa's House open: 4:30-7 p.m. Downtown St. Joseph
8 Holiday Artisan Fair Union+Social, St. Joseph Santa's House open: 1-5 p.m. Downtown St. Joseph	9	10	11 Family Night: Free Artmaking Benton Harbor Public Library	12 Santa's House open: 4-6 p.m. Downtown St. Joseph	13 Santa's House open: 4-6 p.m. Downtown St. Joseph	14 Santa's House open: 12-5 p.m. Downtown St. Joseph Family Day: Free Artmaking Krasl Art Center, St. Joseph Holiday Evening Open House Niles History Center
15 Santa's House open: 1-5 p.m. Downtown St. Joseph	16	17	Don't forget to take photos during the holiday season See rules on page 22.	19 Santa's House open: 4-6 p.m. Downtown St. Joseph	20 Santa's House open: 4-6 p.m. Downtown St. Joseph BHAA Winter Art Hop Benton Harbor Arts District	21 FIRST DAY OF WINTER WINTER SOLSTICE Santa's House open: 12-5 p.m. Downtown St. Joseph
22 Santa's House open: 1-5 p.m. Downtown St. Joseph	23 Santa's House open: 12-5 p.m. Downtown St. Joseph	24 ADVENT ENDS CHRISTMAS EVE	25 CHRISTMAS DAY HANUKKAH BEGINS	26 KWANZAA BEGINS	27	28
29	30	31 NEW YEAR'S EVE	SAFETY TIP: If you have not received y Information Calendar by cookinfo@aep.com.		NOVEMBER 1 2 3 4 5 6 7 8 9 10 11 12 13 14 15 16 17 18 19 20 21 22 23 24 25 26 27 28 29 30	JANUARY 2025 1 2 3 4 5 6 7 8 9 10 11 12 13 14 15 16 17 18 19 20 21 22 23 24 25 26 27 28 29 30 31

INTEGRATED PUBLIC ALERT & WARNING SYSTEM (IPAWS) & B-WARN!

The Berrien County Sheriff Office's Emergency Management & Homeland Security Division uses two alert systems simultaneously to warn the community of emergencies: IPAWS and B-WARN!. Together, they will inform people in Berrien County when protective action should be taken for emergencies. Messages will be sent to residents, workers, visitors, boaters, campers, and travelers in the county.

IPAWS GETS YOUR ATTENTION ON THE VARIOUS COMMUNICATION DEVICES YOU USE SO YOU CAN TAKE ACTION FASTER IN AN EMERGENCY.

The Integrated Public Alert & Warning System (IPAWS) is FEMA's national system for local alerting. It delivers consistent, authenticated emergency and life-saving information to you and the public through mobile phones using Wireless Emergency Alerts (WEA), to radio and television via the Emergency Alert System (EAS), and on the National Oceanic and Atmospheric Administration's Weather Radio (NOAA). IPAWS messages will tell you where to seek more information so you can act quickly.

WEA - MAKE SURE THE SETTING TO RECEIVE LOCAL EMERGENCY ALERTS ON YOUR CELL PHONE IS TURNED ON.

Wireless Emergency Alerts (WEA) are short, text-like emergency messages that come from authorized federal, state, local, tribal, and territorial public alerting authorities. These alerts are broadcast from cell towers to any WEA-enabled mobile device in a locally targeted area. WEA have a unique tone and vibration – both repeated twice.

If your wireless carrier participates in the WEA system you will receive emergency alerts automatically. There is no need to download an app. To find out if your phone can receive Wireless Emergency Alerts, contact your wireless provider. All the major providers participate in WEA voluntarily. There is no charge to your wireless data plan when you receive WEA messages.

MAKE SURE YOU CAN RECEIVE WEA AND TEST ALERTS ON YOUR CELL PHONE.

To ensure that you receive WEA alerts:

- Contact your cell phone provider to see if they participate in WEA and if your phone is capable of receiving alerts.
- ► Turn off your "airplane mode" setting.
- ► Check your notification settings menu. Turn on the "local alerts" setting. Settings may be slightly different for each device on the market.

If your cell phone provider does not participate in WEA, make sure to sign up for Berrien County's B-WARN!. It's easy. See the instructions on this page.

EAS MESSAGES ARE SENT THROUGH TV AND RADIO STATIONS.

All of the 24-hour TV and radio stations listed on page 2 are part of the EAS. Some of the stations may experience a delay in getting emergency information out due to computerized programming or limited broadcast scheduling. Check all of the listed stations until you find one that is broadcasting emergency information.

NATIONAL OCEANIC AND ATMOSPHERIC ADMINISTRATION'S WEATHER RADIO (NOAA)

This is a nationwide network of radio stations broadcasting continuous weather information, 24 hours per day, directly from the nearest National Weather Service (NWS) office. (Our station is in Northern Indiana.) NOAA Weather Radio can send out warnings and postevent information for all types of hazards including weather (tornadoes, blizzards); natural disasters (floods, earthquakes, forest fires); chemical spills or releases, nuclear power plant emergencies, and national emergencies (terrorist attacks).

Boaters, if you receive an emergency alert, immediately tune to the marine channel 16 (156.8 MHz) or an area radio or TV station listed on page 2. You will be told the location of safe waterways and docking areas. Marine patrol boats will also warn boaters on Lake Michigan if there is a serious emergency.

B-WARN! SENDS ALERTS TO MORE THAN YOUR WIRELESS DEVICES. SIGN UP ONLINE TODAY.

B-WARN! is an "opt-in" notification service that allows the Berrien County Sheriff's Office to alert you during an emergency. When you sign up, you choose how you want to be notified. This includes receiving voice messages on your landline phone, text messages on your cell phone as well as pager, email, and fax messages. When you sign up, you also can designate the locations where you want the county to send the B-WARN! messages.



Sign up at www.bcsheriff.org

On the site's homepage:

- 1. Hover over the Divisions tab then click "Public Warning Systems."
- 2. Click "B-WARN!" in the sidebar.
- 3. Click the B-WARN! button.
- 4. Below "Sign in to your account," click "SIGN UP."
- 5. Fill out the online form and submit it.

If you believe, for whatever reason, the above methods will not be able to alert you, please see the Functional Needs card on page 17.

WHAT TO DO IF YOU ARE TOLD TO SEEK SHELTER OR STAY INDOORS

For many emergencies, it may be safer to stay indoors. During a severe weather emergency, for example, buildings offer the best protection, especially basements. While indoors, do the following:

- ▶ **Keep calm.** Panic is your worst enemy in any emergency.
- ► Close all windows and doors, and bring pets inside.
- ► Turn off all air-intake systems such as fans and air conditioners. Turn down the furnace thermostat. Close fireplace dampers.
- ► For severe weather emergencies, if your building has a basement, take a radio and go there.
- ▶ Do not go outside until you are told it is safe to go out or are told to evacuate. If you must go outdoors briefly to warn someone during a nuclear emergency, cover your nose and mouth with a cloth towel or scarf.
- ▶ **Do not use the telephone or the internet** unless it is absolutely necessary. It's important to keep telephone lines open for emergency use.
- ▶ Stay out of your car or vehicle in a weather emergency. Seek shelter in the basement of a nearby building or a ditch until the weather emergency passes.
- ▶ Do not pick up children from schools or day care centers. School staff and child caregivers will keep children in school until it is safe to go out again. Listen for directions on TV or radio stations (see page 2) about where and when they can be picked up. Visit your school's website to learn more about their plan.
- ▶ **Do not worry if you or family members are in a hospital** or other special-care facility, as they also have emergency procedures.

PLAN AHEAD FOR SHELTERING IN PLACE

- ► Have ready access to:
 - ☐ A battery-operated radio and flashlight plus extra batteries.
 - ☐ Seven- to ten-days' supply of your and your household members' prescriptions and medications.
 - ☐ Three-days' supply of non-perishable food and beverages for your household and pets.

ANYONE WITH FUNCTIONAL NEEDS:

If you might need special help in an emergency, fill out the card on page 17, and mail it right away. You can also fill it out online at **www.bcsheriff.org**.

WHAT TO DO IF YOU ARE TOLD TO EVACUATE

- ▶ Only call 911 if you are experiencing an emergency. If you have a general question or need advice during an event, email Cook Emergency at cook emergency equery@aep.com.
- ▶ Listen to the radio or TV (see page 2) for instructions. They will give you evacuation routes and directions to open Congregate Care Centers.
- ▶ Go directly to a Congregate Care Center and register. Follow the broadcasted evacuation route instructions to the nearest open Congregate Care Center. Please register when you arrive so family and friends will know where you are. After you have registered, you may go to stay with friends or family who live outside the danger area. If you prefer, you will be assigned to a safe, nearby gathering place.
- ▶ **Stay calm.** You and others with you should have time to get ready to leave safely.
- ► Take only essential items. Pack as if you were going on a trip for only a few days. Use the list on pages 17 and 22 as a guide.
- ▶ Do not take firearms, alcoholic beverages, or illegal drugs.
- ▶ If you have functional needs and have sent in a postcard, you will receive the necessary assistance. If you need help, listen to a local TV or radio station listed on page 2 for the telephone number you can call.
- ▶ Have a plan for your pets. Congregate Care Centers will only accept pets if they are service animals. Make arrangements to stay with relatives, friends, or at a pet friendly hotel outside of the area. Bring pet supplies with you. Animal Control will be at Congregate Care Centers to provide additional options and advice. For more information, go to ready.gov/caring-animals, PetTravel.com, and PetsWelcome.com.
- ► Turn off small appliances, lights, and water faucets. However, leave your refrigerator and freezer on.
- ▶ Turn off all air-intake systems such as fans and air conditioning. Turn down the furnace thermostat. Close fireplace dampers.
- ▶ Close and lock all windows and doors. The evacuated area will be secured and you will not be allowed to return until it is safe.
- ► Check on neighbors. Make sure they know how to evacuate and that they have transportation.

IMPORTANT:

Do not pick up your children from schools or child care centers. If necessary, they will be taken to shelters outside the danger zone. Listen for directions on TV or radio stations (see page 2) about where and when they can be picked up. Do not worry if you or family members are in a hospital or other special-care facility as they also have emergency procedures.

COOK NUCLEAR PLANT EMERGENCY PLANNING ZONE

The circled area of the map is a 10-mile radius surrounding Cook Nuclear Plant in Bridgman, known as the Emergency Planning Zone (EPZ). The emergency warning system for Berrien County alerts people county-wide which includes those living within the EPZ and those who are not. When necessary, area TV and radio stations (see page 2) will alert people living inside the EPZ when there is an emergency.

Inside the EPZ are the Protective Action Areas for the Cook Nuclear Plant. During an emergency, these areas will be identified by the numbers shown on the map. For example, the TV or radio station may say, "Protective Action Area 1 must evacuate," or, "Protective Action Area 2 must take shelter." Know which Protective Action Area you live, work, or are boating in so you can respond promptly to instructions.

During an emergency, listen to area TV or radio stations for official instructions on evacuating to the Congregate Care Center you are to use.

CONGREGATE CARE CENTERS

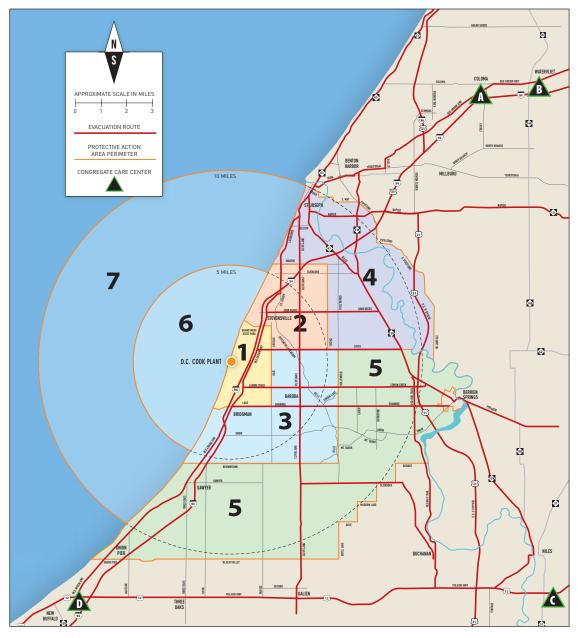
The locations of the four Congregate Care Centers are listed below the map. Listen to an area radio or TV station (see page 2) to learn which Congregate Care Centers are open.

WHAT TO BRING WITH YOU

- ☐ **Basics:** this calendar, cash, portable radio, flashlight, extra batteries, keys, tool kit, credit/debit cards, checkbook, wallet, purse, cell phone and charger
- ☐ **Bedding:** blankets, pillows, sleeping bags
- ☐ **Toiletries:** soap, towels, toothpaste, toothbrushes, razors, sanitary supplies
- ☐ **Special items:** special-diet foods, baby formula and bottles, diapers, favorite toys or games
- ☐ **Health supplies:** medicines, glasses, dentures, hearing aids, first-aid kit, prescription information
- ☐ **Identification:** driver's license, credit cards, important papers
- Pet supplies: food, water, medicines, leashes, tags

ONCE YOU ARE IN YOUR VEHICLE

- ▶ Drive carefully. There is no need to speed. Follow directions of all sheriff, police, and traffic officers.
- Close all windows and vents. Shut off heating and air conditioning.
- ▶ Listen to the radio (see page 2). Follow emergency instructions broadcast on your car or portable radio. You will be told when it is safe to return.



A
COLOMA HIGH SCHOOL
300 W. St. Joseph St., Coloma
(Red Arrow Highway)

B WATERVLIET HIGH SCHOOL 450 E. St. Joseph St., Watervliet (Red Arrow Highway)

BRANDYWINE HIGH SCHOOL 1700 Bell Road, Niles (South of Niles & East of M-51) D NEW BUFFALO HIGH SCHOOL 1112 E. Clay St., New Buffalo (South of U.S. 12)

Regional Notifications

NI: Berrien Warning Alert and

: Integrated Public Alert Warning System

National Oceanic and Atmospheric Administration

POSSIBLY

9

ÆS

THER (DESCRIBE):

ALTERNATE (NAME):

RELATIONSHIP:

PHONE:

FUNCTIONAL NEEDS EMERGENCY INFORMATION CARD

It is very important that everyone stays safe during an emergency. If you or someone you know has a functional need such as vision or hearing impairments, physical or mental disabilities, or no means of transportation or ability to be alerted, please inform the county by filling out this Functional Needs Emergency Information card and mail it right away.

IF YOU MIGHT NEED SPECIAL **HELP IN AN EMERGENCY:**

- ▶ Please fill out the Functional Needs Emergency Information card at the right, cut it out along the dashed line, fold and seal it, then drop it into the mail. No postage is required.
- ▶ If you prefer, you can fill out the Functional Needs information online at www.bcsheriff.org. Click on Divisions in the main navigation, then choose **Emergency Management &** Homeland Security Division. In the left-hand navigation box, select Public Warning Systems, and then select the section titled "Alerting people with additional needs."

When you send in the Functional Needs Information card for yourself or another person, the Berrien County Emergency Management & Homeland Security Division enters the information in the B-WARN! system so they can alert you quickly in an emergency.

CUT ALONG THIS LINE

2024 FUNCTIONAL NEEDS EMERGENCY INFORMATION

If you have functional needs, please fill in this card, fold, seal it with tape, and mail it today! You may also fill this out online at www.bcsheriff.org. You must send in a new card or fill out the online form every year to keep our files up to date.

NAME OF PERSON NEEDING HELP:

	HOME PHONE: (
	ZIP:	EMAIL:
)
STREET ADDRESS:	CITY:	CELL PHONE: (

CITY:				ZIP:		HOMEF	HOME PHONE: (
CELL PHONE: (EMAIL:	نــ					
IF YOU ARE A PART-TIME RESIDENT, PLEASE CIRCLE THE MONTHS YOU STAY IN BERRIEN COUNTY:	ART-TIME	E RESIDENT, PI	LEASE CIRCI	E THE MON	THS YOU STAY I	N BERRI	EN COUNTY:			
JAN	FEB	MAR	APR	MAY	JUL JUL	Al	AUG SEPT	DCT	NON	DEC
YOUR FUNCTIONAL NEED (CIRCLE ALL THAT APPLY):	NAL NEE	D (CIRCLE ALI	THAT APPL	.;;						
VISION-IMPAIRED HEARING/SPEECH-IMPAIRED WHEELCHAIR) HEA	RING/SPEECH-IN	1 PAIRED	WHEELCHAIR	WALKER/CANE	NE I	BEDRIDDEN	VENTILATOR	OXYGEN	
OTHER (PLEASE DESCRIBE):	ESCRIBE):									

ALERT/NOTIFICATION INFORMATION (CIRCLE ONE ANSWER FOR EACH QUESTION):

ilerts? YES NO YES NO	NOAA:	Q	VFS	Are vol. able to receive NOAA Weather Radio emergency alerts? VFS
YES NO	B-WAR	NO	YES	Are you able to receive B-WARN! emergency alerts?
	IPAWS:	NO	YES	Are you able to receive IPAWS wireless emergency alerts?

RANSPORTATION INFORMATION (CIRCLE ONE):

PET INFORMATION:

Could a family member or friend give you transportation if you were asked to evacuate in an emergency?

If you would require transportation help to evacuate, do you have pets at home that will require attention if you are asked to evacuate in an emergency? If so, indicate the number of each:

0
SERVICE DOGS:
DOGS:
CATS:

EMERGENCY CONTACTS:

PHONE:	
RELATIONSHIP:	
PRIMARY (NAME):	



For anyone who might need special help in an emergency

- ▶ Please fill out the other side of this card, cut it out along the dashed line, fold and seal it, then drop it into the mail. No postage is required.
- ▶ If you prefer, you can fill out the Functional Needs information at www.bcsheriff.org.
- ► Your functional needs information will be kept confidential.
- ► Each person needing assistance, even if living together at the same address, should fill out a card or the online form to notify us of each person's needs.
- ▶ The Berrien County Health Department will keep your functional needs information on file for one year. Please fill out a new card, and mail it in as soon as you receive your new calendar.
- ▶ If you know someone with a functional need, volunteer to help them in an emergency. This is especially important if that person lives within the 10-mile Emergency Planning Zone (see the map on page 17). If this is not practical, please discuss and/or assist them in filling out the Functional Needs Emergency Information card or the online form.





REPL BUSINESS

POSTAGE WILL BE PAID BY ADDRESSEE

FIRST-CLASS MAIL

SHERIFF'S OFFICE DIVISION OF BERRIEN COUNTY SHERIFF'S OFFI BERRIEN COUNTY EMERGENCY MANAGEMENT 2100 E EMPIRE AVE BENTON HARBOR MI 49022-9895

← ↑ FOLD HERE

calendar, fill it out, and mail it, or fill the form out online. Information card each year. As soon as you receive your Update and mail in your Functional Needs Emergency

address, should fill out a card or the B-WARN! form online to Each person needing assistance, even if living at the same notify us of each person's needs.







IMPORTANT NUCLEAR EMERGENCY TERMS AND RADIATION FACTS

Nuclear Emergency Terms

In the unlikely event that there is an emergency at the Cook Nuclear Plant, four terms will be used to describe each situation. Those four terms are explained below. They are listed in order of least serious (1) to most serious (4).

Because of the many safeguards and highly skilled people operating the Cook Nuclear Plant, it is very unlikely that a serious event will ever occur there. Chances of you having to seek shelter or evacuate because of a nuclear emergency are very remote. In most cases, evacuation is ordered as a safety measure before any danger can come to you or your family. Federal law, however, requires that the public be told what to do in case of a significant release of radioactive material from the Cook Nuclear Plant. Please keep this Emergency Information Calendar handy, and become familiar with its contents.

Sometimes, you will hear news about a drill or an exercise involving the Cook Nuclear Plant. That is because federal, state, county, and plant officials are required by law to participate regularly in drills and exercises so they are prepared in case of an emergency.

If you receive an emergency alert, listen to an area TV or radio station for emergency information (see list on page 2) and follow instructions.

Remember, you will receive an emergency alert if sheltering or evacuation is necessary. See page 16.

- **1. UNUSUAL EVENT:** a minor problem at the Cook Nuclear Plant that varies from normal or routine operations. No release of radioactive material is expected. Cook Plant officials will notify federal, state, and county officials. You will not have to do anything.
- **2. ALERT:** an abnormal plant condition that could result in a small release of radioactive material inside the plant. This is still considered a minor event. Cook Plant officials will notify federal, state, and county officials to stand by. It is not likely that you will have to do anything.
- **3. SITE AREA EMERGENCY:** a more serious situation that could result in a release of radioactive material around the plant site. All federal, state, and county officials will be ready to help if needed. Protective measures may be required to ensure the safety of the public in a limited area near the plant site boundary. If so, you will receive an emergency alert. Tune in immediately to an area TV or radio station (see page 2) to learn whether you will need to seek shelter or evacuate.
- **4. GENERAL EMERGENCY:** the most serious situation possible at the Cook Nuclear Plant. It could result in the release of a large amount of radioactive material outside the plant boundary. All federal, state, and county officials will provide help as needed. Protective measures may be required to ensure the safety of the public as far as

10 miles from the plant. The wireless emergency alerts, IPAWS, B-WARN!, and NOAA marine radios direct you to tune into area TV and radio stations (see page 2) if shelter or evacuation is necessary.

TWO OTHER KEY TERMS: RADIATION AND CONTAMINATION

- ▶ **Radiation** refers to the particles and waves given off by radioactive material. It is a form of energy that occurs naturally and artificially. We are exposed to it every day. However, radiation could be harmful to your health and safety if the levels are high enough and the exposure lasts long enough.
- ▶ **Contamination** is when radioactive material is where it is not supposed to be. Food, water, or air is considered contaminated if it contains more or different types of radioactive material than would be normally present. Our bodies, for example, contain very small amounts of the radioactive elements potassium-40, carbon-14, and tritium. We are not considered to be contaminated because these elements exist within us naturally. However, the presence of strontium-90 (a possible byproduct of a nuclear power plant emergency) in food, air, or water can indicate contamination.

Facts About Radiation

RADIATION IS A NATURAL FACT OF LIFE

Radiation is a form of energy like light or sunshine. There is radiation all around us. We are exposed to small amounts of radioactive materials every moment of our lives.

HOW WE MEASURE RADIATION

You cannot see, taste, hear, or smell ionizing radiation. But we can measure it with special instruments. We use a unit called a millirem (mRem) to measure ionizing radiation.

On average, a person living in the U.S. receives about 620 mRem per year from all radiation sources. A person living within 10 miles of the Cook Nuclear Plant receives about 485 mRem because we live at a low elevation that is not near any radioactive rock formations. About 310 mRem of the total we receive comes from man-made sources, primarily medical testing. Only a tiny fraction of one percent of the man-made radiation would come from the Cook Plant.

IMPORTANT NUCLEAR EMERGENCY TERMS AND RADIATION FACTS CONTINUED

NATURAL BACKGROUND RADIATION IS IN THE AIR WE BREATHE

The sun covers our planet with cosmic radiation. Some rocks and minerals give off small amounts of radiation. One source you may be familiar with is radon gas. Many building materials contain radiation. In fact, radioactive particles are in the air we breathe, the food we eat, and the water we drink. Even our bodies are slightly radioactive. These sources of radiation are called natural background radiation.

Natural background r	adiation sources (measu	red in mRem per year)
Air: 200	Cosmic rays: 30	Earth & rocks: 46
Food & water: 40	Building materials: 7	

Artificial radiation sources (measured in mRem per year)
Chest x-ray: 10	Coast-to-coast airline flight: 2.5
Viewing TV 1 hour/day: 1	Living by the Cook Plant: < 1

Types of Radiation

Radiation includes such things as light, heat, and radio waves. However, when we speak of radiation, we usually mean "ionizing" radiation. This radiation can produce high-energy, charged particles called "ions" in the materials it strikes.

THE MAIN TYPES OF IONIZING RADIATION ARE:

- Alpha particles, which can be stopped by a sheet of paper.
- Beta particles, which can be stopped by a thin sheet of metal.
- Gamma rays, which can be stopped almost completely by three feet of concrete.
- Neutron particles, which can be stopped by water, concrete, and metal.

Effects of Radiation

Just as too much exposure to the sun can cause painful sunburn, too much exposure to certain levels and types of radiation can have harmful effects. You would, however, have to be exposed to radiation doses over 20,000 mRem within a day to produce effects measurable by a trained doctor. Very large doses of 50,000 to 100,000 mRem are required before you would feel any ill effects.

The amount of exposure from radiation depends on:

- Length of time you are exposed.
- How far you are from the source of radiation.
- Which part of your body is exposed.
- How much material you inhale or take into your body.

Your health or physical condition can affect your reaction to radiation exposure. For example, you should be aware that **unborn babies and very young children are more likely to be harmed by radiation exposure.**

The less radiation you are exposed to, the less chance you have of receiving any harmful effects. That is why it is so important to have an emergency plan in place near a nuclear power plant. We need to treat radiation with both caution and common sense.

Cook Nuclear Plant workers regularly check radiation levels both inside and outside the plant. In the unlikely event of a serious nuclear accident at the plant, state and federal health experts would be called in to take radiation readings beyond the plant site boundary. These readings would determine what steps, if any, you, your family, and co-workers would need to take to protect yourselves.

State of Michigan Potassium Iodide Distribution

Radioactive iodine (radioiodine) is one of the products that could be released in the unlikely event of a serious nuclear power plant accident. Potassium iodide (KI) is a non-radioactive form of iodine that may be taken to reduce the amount of radioactive iodine absorbed by the body's thyroid gland. KI offers protection only to the thyroid gland, and its use would be to supplement evacuation and in-place sheltering. Evacuation and in-place sheltering are the primary means of protection in a radiological emergency.

State and county officials will use the Emergency Alert System (EAS) to notify the public of the need to evacuate, to seek shelter in place, or to take KI. KI is available to persons within 10 miles of the Cook Nuclear Plant through the Michigan Department of Health and Human Services (MDHHS). **Detailed instructions on the MDHHS distribution of KI can be found on page 21 of this calendar or** *www.michigan.gov/ki*. It is necessary to pick up your KI prior to an emergency situation at the plant. Complete your voucher, and pick up your KI at a participating pharmacy at your earliest convenience. **You will NOT be able to get KI from the pharmacy** <u>during</u> a nuclear plant emergency.

People who are allergic to iodine should not use KI. In the event of an allergic reaction, contact a doctor.

NOTICE TO FARMERS, FOOD PROCESSORS, AND DISTRIBUTORS

HOW YOU WILL BE NOTIFIED IN A NUCLEAR EMERGENCY

The State of Michigan will evaluate the seriousness of a nuclear accident. It will order actions to protect the public and the food supply.

- ▶ If you live within 10 miles of the Cook Nuclear Plant, your first warning may be an IPAWS Wireless Emergency Alert or a B-WARN! alert. If you receive an alert, tune to a radio or TV station listed on page 2 for emergency information.
- ▶ If you live farther than 10 miles from the plant, you will be notified by area radio and TV stations (see page 2). The news report will let you know if you need to take protective action, or a Cooperative Extension Service official will contact you. Please follow the emergency instructions right away.
- ▶ If you have questions about a real or potential emergency, please contact the Michigan Department of Agriculture and Rural Development at 800-292-3939 during business hours (8 a.m.-5 p.m.). After hours, call 517-373-0440.

WHAT TO DO IF YOU ARE TOLD TO SEEK SHELTER

During a nuclear emergency, it is very important to limit your outdoor activities as much as possible. Please stay indoors and follow the instructions provided in radio and TV messages (see page 2).

WHAT TO DO IF YOU ARE ORDERED TO EVACUATE YOUR FARM

If you live within 10 miles of the Cook Nuclear Plant, you may be told to evacuate. You may be permitted, with directions from the state and county, to reenter the evacuated area temporarily to tend to the needs of your farm. You will receive instructions on where to check in, what routes to use, safety precautions, and decontamination procedures.

Your Cooperative Extension Service agent can provide animal health and feeding guidelines.

IMPORTANT:

Do not delay when notified to evacuate. Instructions on how to safely return to care for livestock will be given when it is safe to do so.

HOW CAN A NUCLEAR EMERGENCY CONTAMINATE FOOD?

During a nuclear emergency, dust-sized, radioactive materials can fall onto fruits, vegetables, or grains. This food could enter the food supply and be eaten by the public. For example: Cows could eat grass covered with radioactive iodine-131. Traces of the iodine could be passed through to the milk and then to people who drink it. Iodine-131 has the potential to concentrate in the human thyroid gland where it could cause thyroid cancer.

PROTECTING THE FOOD SUPPLY DURING A NUCLEAR EMERGENCY

Following a nuclear emergency, the public could be exposed to radioactive material in several ways. At first, particles and gases released into the air could be ingested or inhaled directly. Additional exposure could result from eating or drinking food or milk contaminated by traces of radioactive material. Farmers, food processors, and distributors will be required to take steps to protect the food supply. Every step will be taken to minimize or avoid contamination. Please read this page and the next to learn how to protect the food supply in the event of a nuclear emergency.

SAMPLES WILL BE TAKEN TO DETERMINE THE EXTENT OF IMPACTS

In the event of an accidental release of radioactive material, State of Michigan emergency workers will determine the extent of any impact. Emergency workers will collect samples of air, water, and soil to see whether there is radioactive contamination, where it is located, and the amount. Samples of milk, forage, crops, and processed foods also may be taken. Field data and other factors will be used by the state to determine the best course of action to limit the impact to the public and the food supply.

Samples may be taken from as far away as 50 miles from the plant site. State of Michigan emergency workers will give farmers, food processors, and distributors outside of the 10-mile radius of the Cook Nuclear Plant specific instructions on how to collect and test samples.

SAMPLES ARE BEING TAKEN NOW TO GIVE US A BASELINE

Radioactive materials occur naturally in the environment. So Indiana Michigan Power and State of Michigan emergency workers continually take samples of the air, water, milk, vegetation, and animal life near the Cook Nuclear Plant. This gives them a "natural" baseline for comparison in the event of a nuclear emergency.

HOW TO PROTECT YOUR WATER SUPPLY IN A NUCLEAR EMERGENCY

Store as much water as you can for your livestock. Cover open wells, tanks, and other storage containers. Close off the intakes from contaminated ponds, streams, or cisterns. In general, water from wells and water heaters should be safe to use.

Radioactive contaminants deposited on the ground usually will travel very slowly into the soil. If contaminants fall onto the surface of lakes and rivers, the radioactive materials may get into the ground water supplies. It takes just a few hours for streams and lakes to carry the contaminants many miles.

NOTICE TO FARMERS, FOOD PROCESSORS, AND DISTRIBUTORS CONTINUED

HOW TO PROTECT YOUR LIVESTOCK OR POULTRY IN A NUCLEAR EMERGENCY

The first priority is to protect dairy animals because radioactive materials can quickly enter the food chain through milk and other dairy products. If sheltering is required, shelter your dairy animals first.

Shelter livestock in covered barns or sheds unless the weather is extremely hot or other factors make sheltering impossible. Provide your animals with stored feed such as hay, silage, and bagged grain. Whenever possible, draw water for your animals from a well. Avoid using water from ponds, rivers, and creeks. This will help to minimize the amount of radioactive material ingested by your animals.

Poultry are more resistant to radioactive contamination than other farm animals. Keep them in your enclosed facility and continue to give them stored feed and well water. If your poultry are normally kept outdoors, bring them inside if possible.

IMPORTANT:

Do not destroy any animals, crops, milk, or feed supplies unless directed by authorities to do so.

DO NOT DESTROY YOUR ANIMALS

Destroy your animals only if you get orders from state or federal authorities. Do not slaughter any animals except for immediate food needs. Generally, animals that are exposed to radioactive contaminants and radioactive rainwater will survive. Many will be marketable and safe for humans to eat. However, do not allow animals to graze in open fields unless the State of Michigan, your Cooperative Extension Service agent, or another government official gives you permission.

WHAT TO DO IF FEED IS RADIOACTIVELY CONTAMINATED

Only in extreme emergencies may you feed your livestock contaminated grain or hay. If you must use the contaminated feed, you may be able to reduce the level of contamination. For example, if the feed is stored outside, the contamination may be greater at or near the surface of the feed pile. You may be able to reduce the contamination level significantly by removing the top portion. Government officials may restrict the movement of feed products and withhold them from the marketplace if they are suspected to be contaminated, until they are assessed to be safe.

Do not dispose of contaminated feed or hay unless spoilage has made it inedible. Generally, contaminated products may be salvageable after adequate time passes and they are properly processed. Please keep contaminated feed supplies separate from other feed so the contamination does not spread. Your Cooperative Extension Service agent can provide you with specific information.

WHO PAYS FOR LOST OR DESTROYED FARM PRODUCTS?

Farmers, food processors, and distributors could face serious financial losses following a nuclear emergency. Under federal law, you will be reimbursed for any of these losses. The Price-Anderson Act, enacted by Congress in 1957, requires the operators of nuclear power plants and certain other nuclear facilities to purchase nuclear liability insurance policies for the protection of the public. As a result, no-fault insurance pools are in place to pay claims promptly without lengthy court hearings. Claimants need only prove that the injury or property damage resulted from the nuclear emergency. Commercial insurance policies exclude coverage for nuclear emergencies because the Price-Anderson Act makes coverage unnecessary.

WHAT TO DO WITH FOOD AND PRODUCTS CONTAMINATED IN A NUCLEAR EMERGENCY

After an event, there may be additional guidance from government officials on food, fruits and vegetables, feed and animal health.

Crops in the field

Let your standing crops grow to maturity. The level of radiation exposure they may receive should not affect their growth. Most contaminants will be washed off in the rain. Or, over time, the crops will return to safe levels as they grow. If special harvesting procedures are required, your Cooperative Extension Service agent will give you instructions. Government officials may restrict the movement of crops and agricultural products and withhold them from the marketplace if they are suspected to be contaminated, until they are assessed to be safe.

Roots and tubers

Potatoes, carrots, and plants that mature under the ground generally are safe to eat. Make sure to thoroughly wash and peel these products to remove soil particles and contaminants.

Fruits and vegetables in the field

Unprotected plants may have particles of radioactive contamination on their surfaces. Before eating them, wash thoroughly. Then brush, scrub, or peel the outer layers. Some leafy vegetables may be eaten after you remove the outer layers.

If your crops do not need to be harvested immediately, leave them in the field or on the trees. They should be able to be harvested once your area is declared safe again.

You may lose some ripe fruits and vegetables to spoilage. Contamination levels in your area may be too high for field workers to harvest your crop in a timely manner. You will be reimbursed for crop losses. Government officials may restrict the movement of crops and agricultural products and withhold them from the marketplace if they are suspected to be contaminated, until they are assessed to be safe.

Honey and apiary products

Following a nuclear emergency, State of Michigan emergency workers will need to take samples and analyze honey and beehives in the Protective Action Areas. Contact your Cooperative Extension Service agent for guidance.

Farm products

If radioactive particles or material are present in large amounts, you may be advised not to use, eat, or sell garden produce or animal products until samples are taken and analyzed. State of Michigan emergency workers will conduct the sample tests and analysis. Please follow their orders to protect the public's and your safety.

Milk

Milk contaminated at low levels of iodine-131 may be converted to powdered milk or cheese. Then it will be stored until the iodine's radioactivity diminishes to safe levels. It may also be used in animal feed.

Wildlife and plants

After a nuclear emergency, wild game such as deer, rabbit, squirrel, pheasant, and partridge may eat food and water contaminated with radioactive particles. State of Michigan emergency workers may advise you not to eat wild game until it has been sampled and assessed to be safe. Wild edible plants, such as native herbs, mushrooms, dandelion greens, spearmint, peppermint, or wintergreen may have particles of contamination on their surfaces, too. Before eating, be sure to wash, brush, scrub, or peel to minimize contamination.

HOW SOON WILL THE RADIOACTIVITY REACH SAFE LEVELS?

The speed that radioactivity diminishes depends on several things. Inert gases released from a nuclear power plant lose their radioactivity within minutes. Wind or heavy rain tend to remove radioactive material from plants very quickly. In some cases, however, a hard rain after a nuclear emergency may splash contaminated soil onto plant surfaces. This will increase the amount of radioactive material on low-standing plants.

WHAT STEPS CAN BE TAKEN TO RESTORE CONTAMINATED SOILS?

There are several steps that can be taken to restore soils contaminated in a nuclear emergency. One is not to use the soil for a period of time. In a worst-case situation, heavily contaminated soil may need to be removed and sent to an approved radioactive waste disposal facility. Such drastic action may not be possible for large fields, but may be used for small plots or areas such as walkways near buildings where people come in close contact with it.

In less severe situations, fiber crops may be planted instead of fruits and vegetables. Deep plowing may be used to keep the radioactive contaminants below the root zone until the radioactivity decays to safe levels over time. Liming may also be used to limit the absorption of specific radioactive elements by crops.

Farmers will receive guidance from the United States Department of Agriculture's Natural Resources Conservation Service on how to restore valuable soils to productive use.

WHAT SHOULD FOOD PROCESSORS AND DISTRIBUTORS DO IN A NUCLEAR EMERGENCY?

After a nuclear emergency, government officials may restrict the movement of contaminated food products or withhold them from the marketplace. These products should not be released until they are considered safe for consumption or a decision is made to dispose of them. State of Michigan emergency workers will instruct you on how to safely handle and dispose of contaminated food products.

The environmental damage caused by a nuclear reaction may be short-lived. Steps can be taken to make a full recovery.

For more information, contact:

MSU-BERRIEN COUNTY COOPERATIVE EXTENSION SERVICE

269-944-4126 1737 Hillandale Road Benton Harbor, MI 49022 www.canr.msu.edu/berrien/

If you have questions about a real or potential emergency, you may also contact:

MICHIGAN DEPARTMENT OF AGRICULTURE AND RURAL DEVELOPMENT

800-292-3939 www.michigan.gov/mdard



Potassium iodide (KI) is available at no cost to people who live or work within 10 miles of the Cook Nuclear Plant in Berrien County, Michigan. This insert explains what KI is used for and how you can get it. To get your KI tablets, please read the information in this calendar, complete the voucher below, and take it to one of the participating pharmacies listed. Please get your tablets now so you are ready if you are ever asked to take them. You will NOT be able to get KI from the pharmacy during a nuclear plant emergency.

If you already have KI tablets from this program, check the expiration date on the box. If it has expired, go to one of the pharmacies listed below to replace your KI with a new supply.

The Michigan Department of Health and Human Services (MDHHS) runs the KI program.

For more information, contact: PHONE: 517-335-8150 (8 a.m. to 5 p.m.) EMAIL: mdhhs-ki@michigan.gov ONLINE: www.michigan.gov/ki

Potassium Iodide (KI) Facts

What is KI?

KI (the chemical name for the drug is "potassium iodide") is a non-prescription iodine pill. Iodine is an element that is found in nature and is also an important part of your diet. Because iodide is so important to your health, it is added to table salt. Table salt cannot be used as a replacement for KI.

How does KI work?

In the unlikely event of a serious accident at a nuclear power plant, one form of radiation, radioactive iodine, could be released into the air. This type of radiation can be stored in your thyroid gland. This can cause thyroid cancer or other thyroid problems over time. Children are most at risk of thyroid injury from exposure to radioactive iodine. KI protects your thyroid by filling it up with a safe form of iodine so that it can't take in radioactive iodine.

Keeping your thyroid gland healthy is important because it produces hormones that manage your heart rate, blood pressure, temperature, and other essential body functions. It is important to know that KI does not protect your whole body from radioactive material – it only protects the thyroid.

How can I get KI?

Take the enclosed voucher to one of the participating pharmacies. The pharmacy will give you the amount of KI that you need. Place it in a safe, dry location and keep it in its foil packet. You should keep it on hand as part of your emergency supply kit. Be sure to get your KI now. You will not be able to get it from the pharmacy during a nuclear power plant emergency.

When should I take KI?

When you receive an emergency alert, follow the instructions and tune to your local radio or TV station (see page 2) for more detailed information. Follow the instructions given by emergency officials. You may be instructed to shelter in place or evacuate. If the announcements say to ingest your KI tablets, do so.

If you are told to evacuate and you don't have your KI tablets readily available, don't

Use the information in this chart to take the correct amount for one dose.			
AGE	WEIGHT	DOSE	
18+ years	Any weight	Two (2) 65 mg tablets Including pregnant or breastfeeding women	
12-18 years	150 lbs. or more	Two (2) 65 mg tablets	
12-18 years	Less than 150 lbs.	One (1) 65 mg tablet	
3-12 years	Any weight	One (1) 65 mg tablet	
1 month-3 years	Any weight	Half (1/2) 65 mg tablet crushed into a liquid Instructions for crushing and mixing will be provided by the pharmacy and can be found at www.michigan.gov/ki	
Birth-1 month	Any weight	Quarter (1/4) 65 mg tablet crushed into a liquid Instructions for crushing and mixing will be provided by the pharmacy and can be found at www.michigan.gov/ki	

waste time searching for them. Evacuating or sheltering-in-place is the best way to protect yourself from harm due to radiation.

How much KI should I take?

One dose protects the thyroid for 24 hours. You should be safely evacuated within 24 hours. Taking more than the recommended dose will not help you and may increase the risk of side effects. See the chart above for dose guidelines.

What side effects could I have from taking KI?

KI can cause minor side effects. You could have an upset stomach or swelling in your mouth. If you have a serious reaction such as fever, joint pain, swelling of the face or body, or trouble breathing, get medical help right away.

Who should NOT take KI? You should not take KI if:

 You are allergic to iodine. A shellfish allergy may not mean that you are allergic to iodine.

- Talk to your doctor if you have a shellfish allergy and are unsure if you should take KI.
- You have dermatitis herpetiformis (DH) or hypocomplementemic urticarial vasculitis (HUV) syndrome, two very rare skin conditions.

Check with your doctor if you already have a thyroid condition or you are unsure whether or not to take KI.

How does this program apply to businesses?

Businesses with more than 200 employees, clients or patients should contact MDHHS to arrange for delivery of KI. If your business chooses to participate in the program, it is responsible for having a dispensing plan that complies with these instructions. If your business chooses not to participate or has less than 200 employees, clients, or patients, you can provide a copy of this fact sheet to your employees to obtain their personal supply of KI at one of the designated pharmacies.

Read this information before signing the KI voucher.

Signing the voucher means that you understand and agree to the following: I UNDERSTAND THAT:

- KI is an over-the-counter, non-prescription drug.
- KI is to be taken only when a "General Emergency" has been declared at the Cook Nuclear Plant.
- KI is NOT a substitute for evacuation or sheltering in place.
- KI only protects the thyroid gland from radioactive iodine. It does not protect the rest of the body. In a nuclear power plant emergency, there could be health risks from other forms of radiation.
- Although taking KI is usually safe, it can cause problems in people who have thyroid disease or
 are allergic to iodine. People who have dermatitis herpetiformis (DH) or hypocomplementemic
 urticarial vasculitis (HUV), two very rare skin diseases, should talk to their doctor before taking KI.

I AGREE THAT:

- I have read the potassium iodide (KI) fact sheet and will follow all instructions on how to use KI.
- I will follow the instructions of emergency officials.
- I will hold the pharmacy harmless from all liability, claims, suits or actions related to the use, delivery, labeling and packaging of KI.

Additional agreements for businesses

- I own or represent the business/institution named on the voucher.
- This business/institution will provide information on dosing and medical contraindications to all employees/clients prior to distributing KI. This information is provided in each box of KI and on the MDHHS website at **www.michigan.gov/ki**.

To qualify to receive KI tablets for your household or business, you must:

- Live or work within 10 miles of the Cook Nuclear Plant.
- Be 18 years or older.
- Present a government-issued photo ID.

Participating Pharmacies

PLEASE COMPLETE SECTION 1 or 2 and BRING FORM TO PHARMACY (Do not mail to Berrien County)

- Meijer Pharmacy 1920 Pipestone Road, Benton Harbor, MI
- Meijer Pharmacy 5019 Red Arrow Highway, Stevensville, MI
- Meijer Pharmacy 5150 S. Franklin St., Michigan City, IN
- Meijer Pharmacy 1223 Phoenix St., South Haven, MI

CUT ALONG THIS LINE.

NAMF:



2024 Potassium Iodide (KI) Voucher

By signing this form, I agree that I have read the KI information provided and that I am obtaining KI for people who live or work within 10 miles of the Cook Nuclear Plant.

PLEASE COMPLETE SECTION 1 OR 2

1. REQUESTING KI FOR HOUSEHOLD USE

PHARMACY NAME:	PHARMACY#:
# OF BOXES DISPENSED: LOT #:	DATE DISPENSED:
PHARMACY USE ONLY	
IGNATURE:	DATE:
UMBER OF EMPLOYEES/PATIENTS/RESIDENTS/CLIENTS ATTHIS	S ADDRESS:
OUNTY:	PHONE: ()
ITY:	ZIP:
TREET ADDRESS:	
ONTACT NAME:	
AME OF BUSINESS:	
. REQUESTING KI FOR BUSINESS USE	
GES OF PEOPLE LIVING ATTHIS ADDRESS:	
UMBER OF PEOPLE LIVING ATTHIS ADDRESS:	
OUNTY:	PHONE: ()
ITY:	ZIP:
TREET ADDRESS:	

CONGRATULATIONS TO OUR \$500 PRIZE WINNER!

Molly Pate of Berrien Springs is our 2024 Take Your BEST SHOT Photo Contest winner

It was tough narrowing down the 12 finalists below from this year's 336 entries. Our Facebook followers chose their favorite with the most Likes, "Nye's Rainbow" featured on the June page. Congratulations, Molly!



START TAKING PHOTOS FOR NEXT YEAR!

Enter our 2025 Emergency Information Calendar Take Your BEST SHOT Photo Contest beginning in May 2024

Cook Nuclear Plant invites amateur and professional photographers to submit digital photographs for possible publication in its 2025 Emergency Information Calendar for Berrien County or in one or more of our printed or electronic communications.

The deadline for submission is 5 p.m., September 4, 2024. The Cook Nuclear Plant editorial review committee retains full control over the selection of photographs for publication in the calendar and other media. We encourage entering local festivals, special events, and holiday photos.

One photo will win \$500 in our Take Your BEST SHOT Photo Contest. The Cook Nuclear Plant editorial committee will select 12 photos from all the entries; one for each month of the year. We will post the selected photos in the BEST SHOT Photo Contest gallery on Facebook in late September 2024. Anyone who follows us at *Facebook.com/CookNuclear* can then vote by liking their favorite photo.

The photograph that receives the most Likes will win \$500 plus recognition as the BEST SHOT in the 2025 Cook Nuclear Plant Emergency Information Calendar for Berrien County. We will notify the winner in October and announce it in the 2025 calendar.

READ CONTEST RULES BEFORE TAKING PHOTOS:

- ► Take all photos in Berrien County during the four seasons.
- ► Submit only HORIZONTAL/LANDSCAPE photos (NO vertical).
- ▶ Enter crisp, high-resolution images (NO low-res cell phone shots).
- ▶ Minimum size: 10" x 8" @ 300 dpi (3300 x 2550 pixels @ 300 ppi).
- ▶ Submit all photos by 5 p.m. on September 4, 2024.
- ▶ Submit photos as a .jpg or .tif image file only.
- $\blacktriangleright\,$ DO NOT submit over four images. Only four will be accepted.
- ▶ No photographer will have more than one image included in the calendar.

We CANNOT consider photos submitted with the following issues:

- Not taken in Berrien County
- · Vertical/portrait format
- Low resolution, too small, blurry or out of focus
- Use of obvious filters or effects
- Featuring identifiable people of any age
- Containing sexually explicit, obscene, violent, or objectionable subject matter

See the complete rules and guidelines for our contest at: cookcalendarphotos.com.

PREPARING FOR AN EMERGENCY EVENT

Emergency situations often catch people off guard. A good way to stay safe in an emergency is to know what to do ahead of time. Here are five steps you can take now to make sure you, your family, and your co-workers are prepared to handle any emergency.

- **1.** After you read this Emergency Information Calendar, please share it with your family or co-workers. Then display it where you can find it quickly when you need it.
- 2. Keep the following items together in a safe, easy-to-get-to place:

Emergency cash	Debit cards	Personal identification
Important papers	Portable radio	Potassium iodide (KI)
First-aid kit	Extra batteries	if obtained in advance
Extra keys	Flashlight	
Prescription medicines	Pet supplies	
Checkbook	Credit cards	

- **3. Make a list of personal instructions** that you, your family, or co-workers will need to follow in an emergency. Keep a list of supplies you may need with the instructions. Include on your supply list the items in step 2 above and the evacuation supplies listed on page 17.
- **4. Keep your vehicle in good running order.** Fill your gas tank whenever it gets below half. If you do not have a car or do not have someone to drive you in an emergency, fill out the Functional Needs card on pages 17 and 18. Mail the card right away. You do not need a stamp.
- 5. If you know people who have functional needs, make sure they mail in a Functional Needs card. This may include anyone with vision or hearing impairments, physical or mental disabilities, or someone who has no means of transportation. Please help them fill out the Functional Needs card and return it right away (see pages 17 and 18). You can also fill out the form online at www.bcsheriff.org. We have an emergency team ready to help people reach safety. If you know someone who is vision impaired or has difficulty reading, please assist them with the information in this calendar. Help display it in a visible location if others need it to assist the person with functional needs.

For additional emergency preparedness tips and an online planning guide:

On the www.bcsheriff.org homepage, click on the Divisions tab and select Emergency Management & Homeland Security Division from the sidebar.

IMPORTANT PHONE NUMBERS AND EMERGENCY INFORMATION

List all the phone numbers and emergency information your household or business may need in an emergency. Please include names and numbers for your:

Doctor:	Sheriff:					
Hospital:	School:					
Ambulance:	Child caregiver:					
Dentist:	Neighbor:					
Police:	Pharmacist:					
Fire Dept.:	Work:					
·						
NAME OF PERSON OR SERVICE	CONTACT					
Berrien County Emergency Services	911					
Cook Emergency Email	cook_emergency_equery@aep.com					
Use the space below to also list any special health or medical information that an emergency team member may need to know about you, your family members, or co-workers.						
SPECIAL HEALTH NEEDS OR EMERGENCY INFORMATION:						

PRSRT STD U.S. POSTAGE PAID ST JOSEPH MI PERMIT NO 21

USTAL CUSTOMET ECRWSS



Enter to win \$500 and be featured in the 2025 calendar!

We're seeking photos for next year's calendar. Please send us pictures taken throughout the year showcasing the landscapes, festivals, and communities of Berrien County. Our photo contest is open to amateur and professional photographers alike.

See this year's winner and finalists, plus contest rules and guidelines on page 22.

Enter our 2025 Take Your BEST SHOT Photo Contest beginning in May at cookcalendarphotos.com.

ON THE COVER:



Your health and safety are always our top priority at the Cook Nuclear Plant.

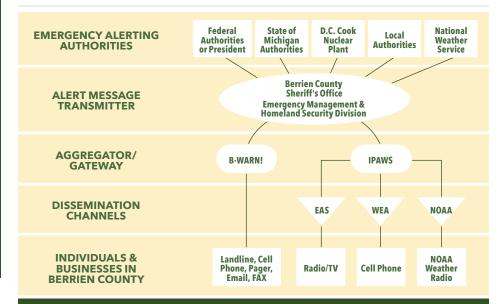
Shouldering that responsibility are these five shift managers and the site senior license holder shown in our control room training simulator. On page 3, meet this highly skilled, dedicated team which makes critical decisions in our plant 24/7.

IMPORTANT: PLEASE READ



You will get your emergency and life-saving information on your mobile phone, email, TV, radio, and the National Oceanic and Atmospheric Administration's Weather Radio. Take time NOW to read pages 2 and 16 for more details.

BERRIEN COUNTY EMERGENCY ALERT SYSTEM 2024



GLOSSARY OF ACRONYMS

B-WARN!: Berrien Warning Alert and Regional Notifications | **EAS:** Emergency Alert System **FEMA:** Federal Emergency Management Agency | **IPAWS:** Integrated Public Alert & Warning System **NOAA:** National Oceanic and Atmospheric Administration | **WEA:** Wireless Emergency Alerts



SCAN THIS CODE TO VISIT THE COOK NUCLEAR PLANT'S EMERGENCY PLAN WEBPAGE

The Emergency Plan information contained in this calendar is also available online at **www.cookinfo.com/EmergencyPlan.aspx**.

If you have a general question or need advice during an event, you can also email *cookinfo@aep.com* or email Cook Emergency at *cook_emergency_equery@aep.com*.

